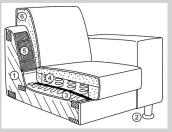
NAPOLI with tufting 52369





Effective: 10/15/2015



1. Frame:

Consists of hardwood and top-grade 3/4" plywood

2. Legs:

Standard wooden leg - F122 (available in all wood finishes)

3. Lower suspension:

No-sag springs

4. Seat:

Coil springs encased in high density polyurethane foam and dacron

5. Back suspension:

Elastic webbing

6. Back:

Mixture of shredded foam with dacron

Cupholder color options:

*Standard silver cupholder

**Optional black cupholder

F122



Additional information:

Contrast stitching available. Please refer to samples.

Two-tone combinations not available.



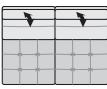
Sectional pieces without incliner:



M 65K armless chair w/ 26" seat 26/39/39/18



M 75K* armless chair w/ 30" seat 30/39/39/18*



N 65K* armless loveseat w/ 26" seats 52/39/39/18*



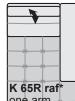
N 75K* armless two seat sofa w/ 30" seats 60/39/39/18*






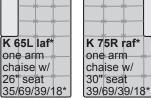


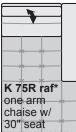




one arm chaise w/ 26" seat 35/69/39/18*











H17* connecting arm w/ cupholder 6/37/23*



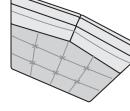
connecting wedge w/ cupholder 12/37/23*



ET corner 51/51/39/18



TS K* one seat angled wedge 46/45/39/18*



RS K* two seat angled wedge 67/55/39/18

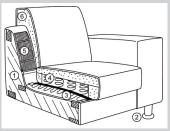
**A cupholder can be added to any one or two arm SKU by simply ordering a CUPR for a right facing arm and/or a CUPL for a left facing arm immediately after the SKU.

NAPOLI with tufting 52369





Effective: 10/15/2015



1. Frame:

Consists of hardwood and top-grade 3/4" plywood

2. Legs:

Standard wooden leg - F122 (available in all wood finishes)

3. Lower suspension:

No-sag springs

4. Seat:

Coil springs encased in high density polyurethane foam and dacron

5. Back suspension:

Elastic webbing

6. Back:

Mixture of shredded foam with dacron

Cupholder color options:

*Standard silver cupholder

**Optional black cupholder

F122



Additional information:

Contrast stitching available. Please refer to samples. Two-tone combinations not available.




Freestanding pieces without incliner:











G130 large ottoman 50/22/18

G 75* ottoman 30/30/18*

small trapezoid ottoman 26/20/18*







 \bigcirc

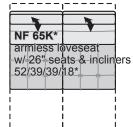


ST 2C* plug-in armrest w/ two cupholders 20/7/6*

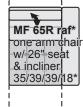
Sectional pieces with incliner:



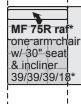


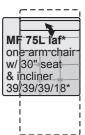


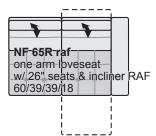
			-		
NF 75K*					
	iless				
	30" s			nclir	iers
60/	39/3	9/18	3*	$\langle \cdots \rangle$	
l			l		'

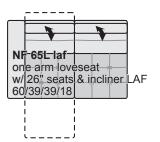












**Incliner skus include power, only.

**Manual incliner not available.

**Total depth fully inclined: 63"

All measurements are approximate: width/depth/height/seat height.

Seat depth 22", arm height 24", arm width 9". Line drawings are in 1/4" scale.



BU37 - LAF



See next page.

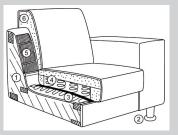
IFL - left seat

NAPOLI with tufting 52369





Effective: 10/15/2015



1. Frame:

Consists of hardwood and top-grade 3/4" plywood

2. Legs:

Standard wooden leg - F122 (available in all wood finishes)

3. Lower suspension:

No-sag springs

4. Seat:

Coil springs encased in high density polyurethane foam and dacron

5. Back suspension:

Elastic webbing

6. Back:

Mixture of shredded foam with dacron

Cupholder color options:

*Standard silver cupholder **Optional black cupholder

F122

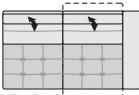


Additional information:

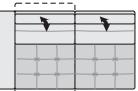
Contrast stitching available. Please refer to samples. Two-tone combinations not available.



Sectional pieces with incliner:

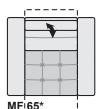


NF 75R raf* one arm twd seat sofa w/ 30" seats & incliner RAF 69/39/39/18*

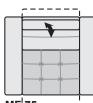


NF!75L laf* one arm two seat sofa w/ <u>80" seats & incliner LAF</u> 69/39/39/18*

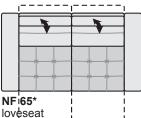
Freestanding pieces with incliner:



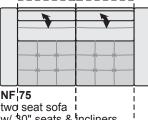
armchair w/ 26"_seat__i & incliner 44/39/39/18*



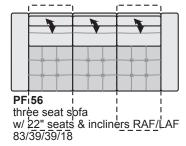
MF₁75 armchair w/ \$0"_seat_ & incliner 46/39/39/18

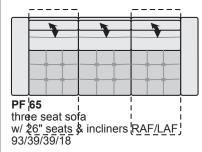


loveseat w/ 26" seats & incliners i 70/39/39/18*



NF 75 two seat sofa w/ 30" seats & Incliners 76/39/39/18





**Incliner skus include power, only. **Manual incliner not available.

**Total depth fully inclined: 63"

All measurements are approximate: width/depth/height/seat height. Seat depth 22", arm height 24", arm width 9". Line drawings are in 1/4" scale.



Additional power seat

IFR - right seat BU30 - middle IFM - middle seat BU37 - LAF IFL - left seat